

How the Yakama Nation is Sharing Fish and Habitat Restoration Information

HONOR. PROTECT. RESTORE.

Background

- One of the largest tribal fisheries programs in the country.
- Species and habitat restoration projects implemented across 13 million acre treaty-trust* natural resource use area.
- We are restoring 6 culturally and economically important fish species and their habitats at thousands of sites across the Columbia Basin.

*Yakama Nation Treaty of 1855 (12 stat. 951) with the United States of America.

Needs

- Document, manage and share summary project information to maximize efficiency and usefulness.
- Comprehensive, intuitive, and flexible information management tools to help answer specific questions.
- Legacy data gradually consolidated and made accessible.
- Connections to improve reporting efficiencies.

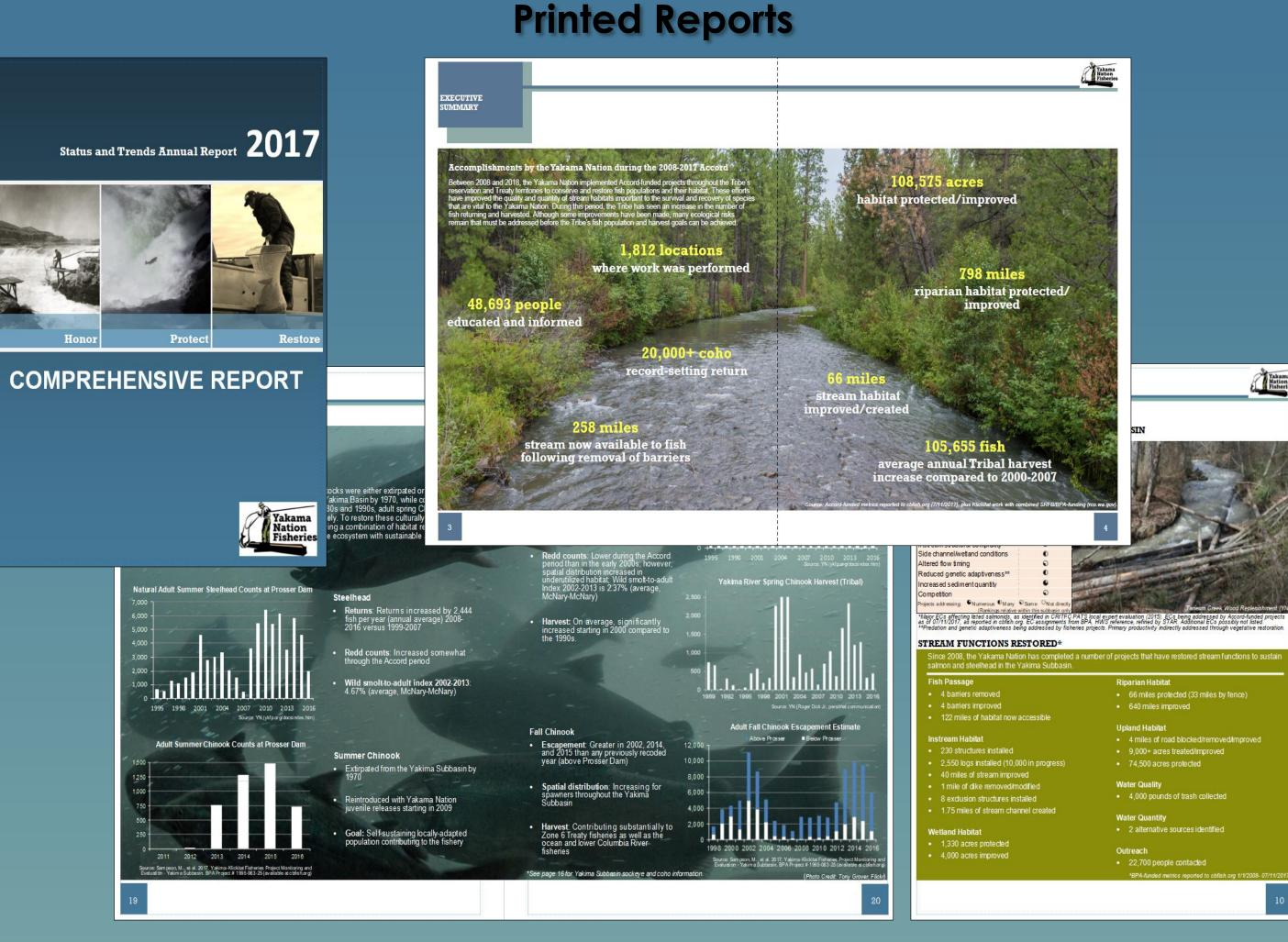
Products

User-groups can access information at the level and in the format most useful to them with the materials we are developing. Including:

- High-level and comprehensive summary reports
- Drill-down capability of source material
- Interactive maps and queries
- Data management and sharing tools

Processes

- Streamlined processes through connections to regional reporting systems and alignment of datasets.
- Internal online review, QA/QC and approval for sharing of single-source consolidated sources.
- Utilizing the same open-source content management service as elsewhere at YN Fisheries, components can be maintained in-house.

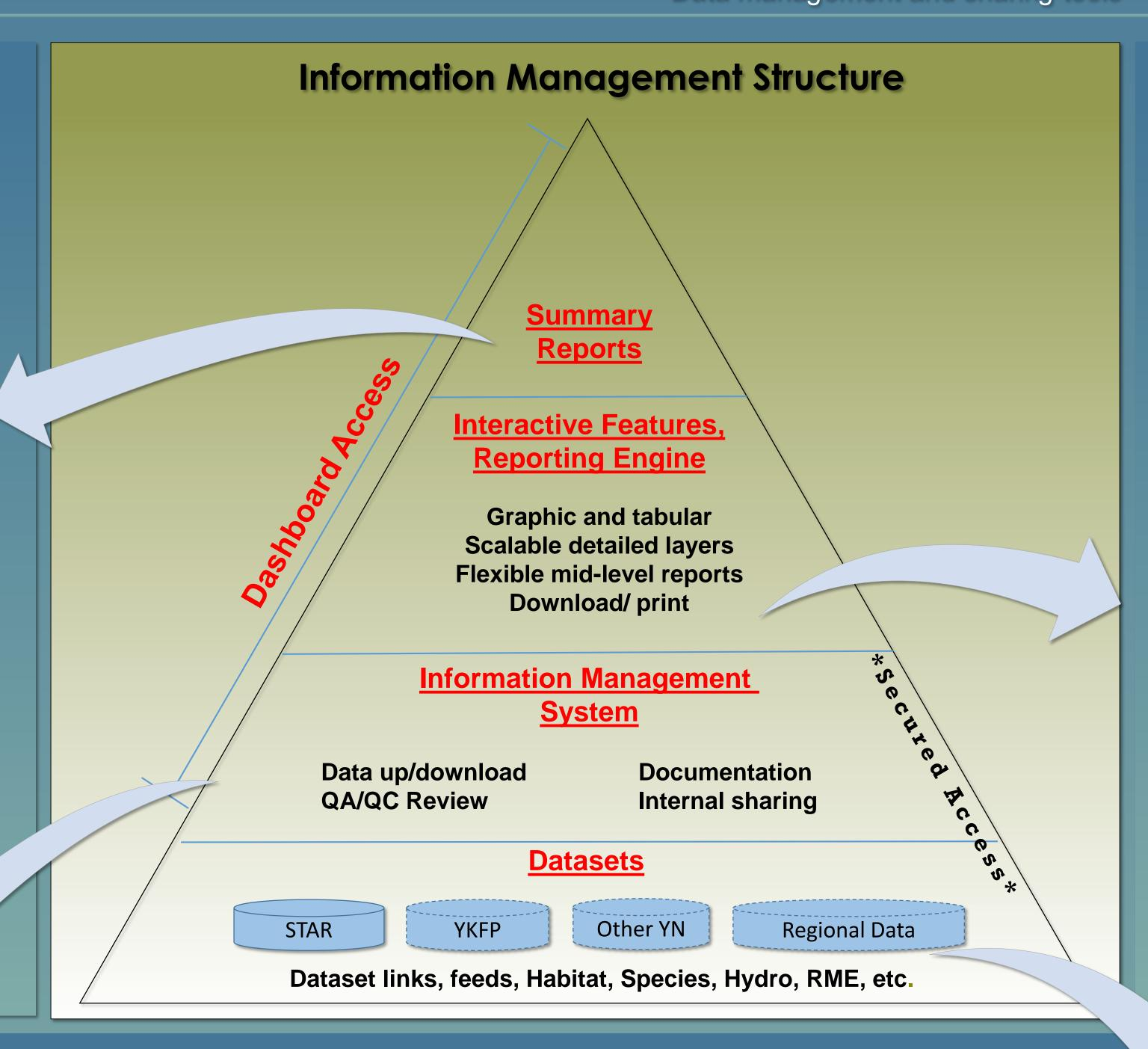


Audiences

- YN leadership and membership
- Public outreach
- Regional entities
- Other stakeholders, partners

Products/ Features

- High-level graphical report
- Comprehensive printed report
- Status and trend, project spotlights
- Implementation summaries



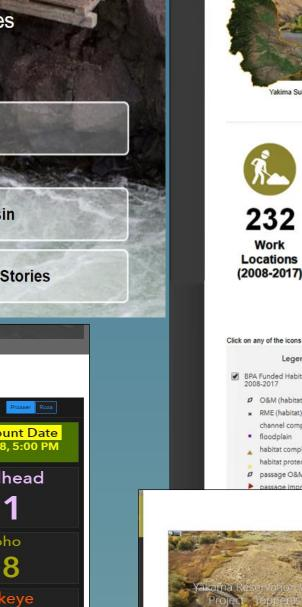
Reporting Tools

Note: For edits before 2017, please contact staff (Michelle Steg-Geltner)

CAX - Yakima Spring Chinook (NOSA)

Review dataset and push to CAX (Streamnet)

Interactive Reports Status and Trends of Status and Trends - Habitat Fish and Habitat







General public, targeted outreach

Daily Passage Counts

- Resource managers, consumers
- Regional coordinators

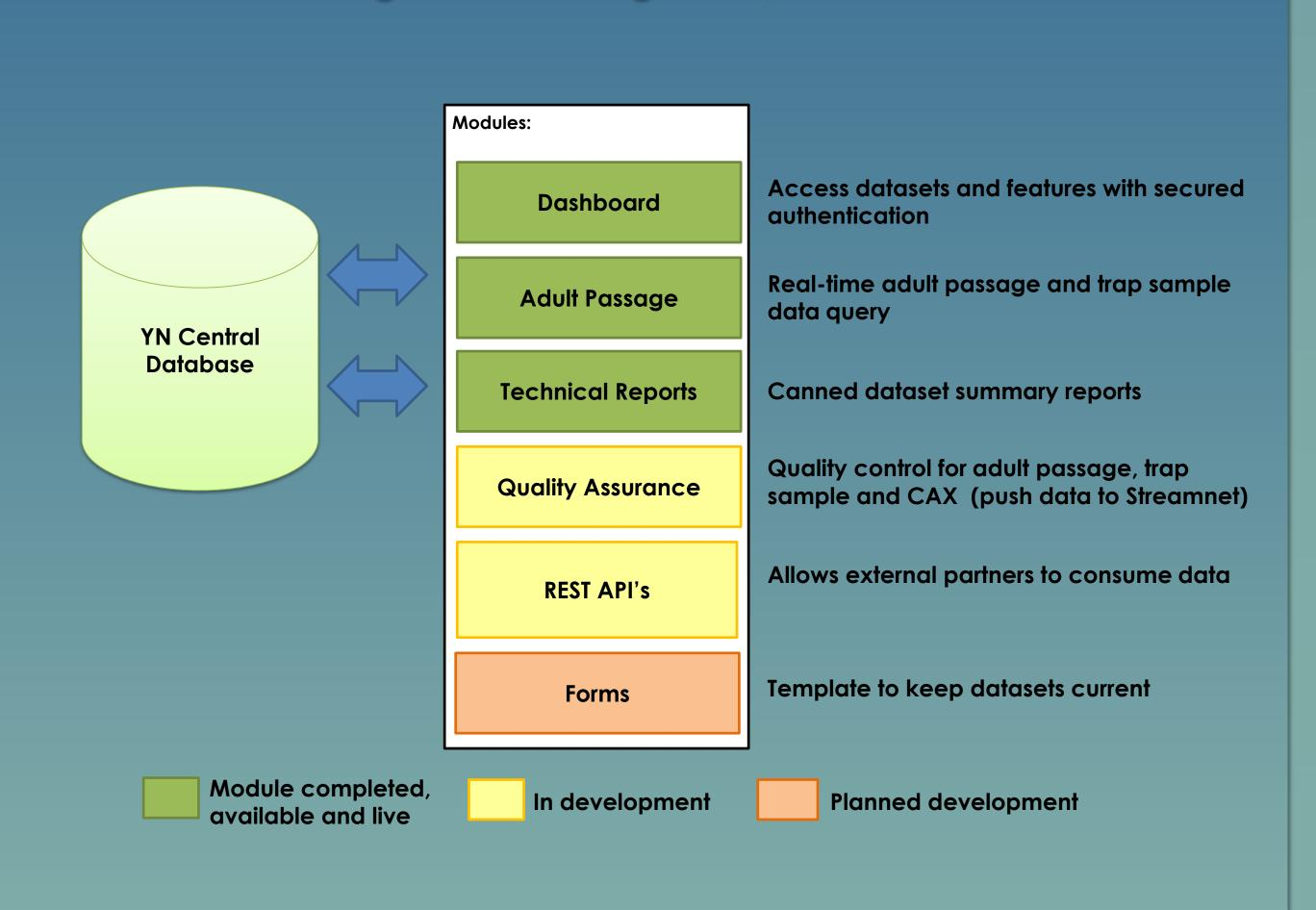
Audiences

Special management inquiry

Products/ Features

- Interactive maps and reports
- High-level summary, drill-down capability
- Real-time data
- Project summaries and spotlights





Quick Links

DASHBOARD

Fish Counts

Filter by report type and subbasin, and/or type in key words for reach/AU or title to find report

and Restoration (2008-470-00)

Filter Reset

Quality Assurance

Field Data Entry

Implementers

Name test_ns

Reports

Biologists

Audiences:

- Data managers

Planners/ coordinators

Products/ Features

- Original datasets and sources
- Custom queries
- Dataset upload/ download QA/QC and documentation
- Password protection/ roles

- Internal sharing
- External sharing and pushing

QC Name

Last Updated: 4/3/17

Real-time and consolidated data

Dataset Consolidation and Regional Sharing

